
Ceramic **QFN** Family

To 40GHz



Fully Hermetic









Ceramic **QFN** Overview

- 6 Sizes: 3mm to 8mm
- HTCC Al2O3 or AIN
- Hermetically Sealable
- · Air Cavity Design
- Broadband Performance
- RoHS Compliant
- · Bare or Grounded Seal Ring
- Optional Castellations
- JEDEC MO-220 Footprint

Ceramic QFN Sizes:













Size: MO-220 Footprint: Standard Pin Count: 3mm VEED-5 12 4mm VGGD-5 20 5mm VHHD-5 32 6mm VJJD-5 36 7mm VKKD-5 44 8mm VLLD 48

Ceramic QFN Configurations:





Grounded Seal Ring⁽⁾



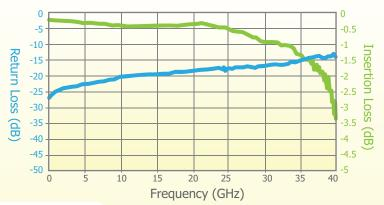
Grounded
Seal Ring w/
Castellations



◊3mm unit shown here

Ceramic QFN Performance Example:

This graph shows typical performance of a **5mm Ceramic QFN from DC-40GHz**. Insertion loss was measured through package with air line over ground plane.





Barry Industries Inc. is a leading manufacturer of ceramic components including attenuators, resistors, terminations, semiconductor packaging and custom thick film circuits.

For decades, leading providers of mission-critical devices have relied on Barry components.

We are an ISO9001 certified, ITAR registered company with headquarters and manufacturing operations in Attleboro, Massachusetts. We invite you to visit our facility. We know that you will like what we have to show you.

-The Barry Team

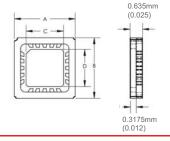






Ceramic OFN Dimensions:

Α	В	С	D	Pins
3.0mm (0.118")	3.0mm (0.118")	1.48mm (0.058")	1.48mm (0.058")	12
4.0mm (0.157")	4.0mm (0.157")	2.47mm (0.097")	2.47mm (0.097")	20
5.0mm (0.197")	5.0mm (0.197")	3.49mm (0.137")	3.49mm (0.137")	32
6.0mm (0.236")	6.0mm (0.236")	4.47mm (0.176")	4.47mm (0.176")	36
7.0mm (0.276")	7.0mm (0.276")	5.49mm (0.22")	5.49mm (0.22")	44
8.0mm (0.315")	8.0mm (0.315")	6.48mm (0.255")	6.48mm (0.255")	48



Ceramic QFN Thermal Resistance:

	Size	Al_2O_3	AIN
	3mm	8.0°C/W	3.0°C/W
	4mm	3.0°C/W	1.0°C/W
	5mm	1.5°C/W	0.5°C/W
	6mm	0.9°C/W	0.3°C/W
	7mm	0.6°C/W	0.2°C/W
	8mm	0.4°C/W	0.13°C/W

Al₂O₃ 5mm QFN 1.5°C/W Thermal Resistance

12 - 05



AIN 5mm QFN 0.5°C/W Thermal Resistance



Ceramic QFN Ordering Information:

QFN - 33 Standard Sizes & Pin Counts: 33 12 = 3.0mm² QFN (0.118"²) with 12 Pins 44 20 = 4.0mm² QFN (0.157") with 20 Pins 55 32 = 5.0mm² QFN (0.197") with 32 Pins 66 36 = 6.0mm² QFN (0.236") with 36 Pins 77 44 = 7.0mm² QFN (0.276") with 44 Pins

48 = 8.0mm² QFN (0.315") with 48 Pins

PN = 3mm QFN with Grounded Seal Ring

Features:

00 = Bare Seal Ring

01 = Grounded Seal Ring

02 = Grounded Seal Ring w/ Castellations

HTCC Material:

05 = Al₂O₃

07 = **AIN**

Many other options & configurations available. Custom requests are our specialty!

All part illustrations are for reference purposes only.



- To 40GHz
- HTCC Al2O3 or AIN
- Fully Hermetic



BVSSA

Ceramic **QFN** Family

Barry Industries, Inc.

60 Walton St. Attleboro, MA 02703

US Tel: (508) 226-3350

Outside US Tel: +00 1 (508) 226-3350

Fax: (508) 226-3317

Email: sales@barryind.com

www.barryind.com